

# Radio Communication Analyzer MT8821C

30 MHz to 3.8 GHz 3.8 GHz to 6.0 GHz (Option)







# **Tomorrow's Wireless Test Capability Today**

The Radio Communication Analyzer MT8821C is designed for R&D into mobile devices (User Equipment: UE), such as smartphones, tablets and M2M/IoT modules. It builds on the technologies of its popular predecessor, the MT8820C used worldwide by UE and chipset vendors. It operates as a base station simulator using standard call processing sequences compliant with test standards to support a versatile test lineup, starting with RF tests.



## **More Efficient RF Testing Supporting LTE-Advanced UE Measurement**

With the introduction of LTE-Advanced, wireless communications are starting to use Carrier Aggregation (CA) technology offering continuing extendibility to wider bandwidths and more frequency bands. Additionally, adoption of the latest in faster communications technologies, such as 2×2 and 4×4 Multiple Input Multiple Output (MIMO) to improve frequency usage efficiency, means that measurement technologies are also becoming increasingly complex.



Supports physical layer downlink maximum throughput 3.2 Gbps measurement\*



Supports LTE-Advanced 8CC 4×4 MIMO tests



Supports LTE-Advanced 4CC 2×2 MIMO tests in one unit



160 MHz wide frequency bandwidth (Generator/Analyzer) supports evolving UE technologies



Support RF measurement and IP data transfer test of LTE Category M1 and NB-IoT Category NB1,2



Support RF measurement of NTN (Non-Terrestrial Networks) NB-IoT Category NB1,2



Supports tests of HPUE (High Power User Equipment) which is the specification to improve communication environment by increasing out put power of UE



Supports 5G NSA (Non-Standalone) tests by interlocking with Radio Communication Test Station MT8000A

# MT8821C

Wireless Communication Tester for LTE-Advanced UE Development

LTE/LTE-Advanced
W-CDMA/HSPA
Cat-M/NB-IoT (Cat-NB1, 20)
NTN NB-IoT (Cat-NB1, 2)
GSM/EGPRS
TD-SCDMA/HSPA



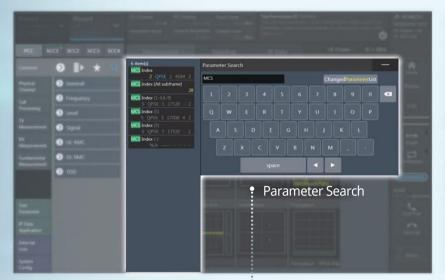


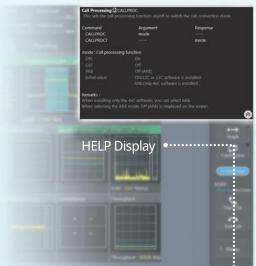
# **Enhanced GUI for Efficient Operability**

Better operability and visibility have been achieved using an enhanced next-generation GUI and easy-to-use large touch panel.

As well as operating screens by touching and swiping, easy operation is supported by one-touch switching between grouped/individual graph lists and results outline/detail displays.

Further, the efficiency of complex setting work is improved by a parameter search function, bookmarking function for commonly used parameters, and a function for setting test parameters using one-touch button operation.











# The Wireless Communication Tester for Future UE Development



#### **RF TRX Measurement**

#### **3GPP UE RF Measurement**

The UE TRX characteristics must be evaluated for compliance with 3GPP/3GPP2 standards at chipset and UE development, evaluation, and acceptance testing by network operators, etc. UE circuits are becoming increasingly complex as more communications technologies and frequency bands are supported; with built-in support for the UE RF TRX tests compliant with the various communications standards, the MT8821C is the ideal test solution whatever the measurement scenario.

#### Supported 3GPP/3GPP2 Standards

Support Systems	RF TRX Measurements
LTE FDD/TDD (DL CA 2CC/3CC/4CC/5CC/6CC/7CC/8CC, UL CA 2CC)	3GPP TS 36.521-1 Chapter 6, 7
Cat-M	
NB-IoT (Cat-NB1, 2)	
NTN NB-IoT (Cat-NB1, 2)	3GPP TS 36.521-4 Chapter 6, 7
W-CDMA (HSPA, HSPA Evolution, (DB-) DC-HSDPA, 3C/4C-HSDPA, DC-HSUPA)	3GPP TS 34.121-1 Chapter 5, 6
GSM (GPRS, EGPRS)	3GPP TS 51.010-1 Chapter 12, 13, 14
TD-SCDMA (HSPA, HSPA Evolution)	3GPP TS 34.122 Chapter 5, 6

#### **One-touch Settings and PASS/FAIL Judgment**

With preset measurement parameters based on the 3GPP RF test standard cases, the MT8821C simplifies measurement. In addition, PASS/FAIL judgment of measurement results according to the test standard conditions is automated and results are confirmed at a glance.

Until now, LTE CA measurements have required complex Component Carrier (CC) settings, making operation difficult, but the MT8821C integrates multiple related parameters settings into one operation, greatly simplifying each operation stage to reduce setting operations and time

For example, only the following three steps are required using the LTE measurement software to measure the 3GPP TS 36.521-1 6.5.2.1 Error Vector Magnitude (EVM):

- 1 Select test parameters
- 2 Start measurement
- 3 Confirm PASS/FAIL judgment



**3GPP RF Test Example** 

#### **Remote Control Sample Tool**

The MT8821C can be configured in an automated test system using either GPIB or Ethernet for remote control. Anritsu also provides the 3GPP RF test standard compliant automatic remote control sample tool.

Operation is as simple as selecting the required test case from RF test items in the remote control sample tool, so even new users can easily configure automated test environment.



Remote Control Sample Tool

#### RF TRX Measurement (continued)

#### Flexible Parameter Setting


The MT8821C runs TRX measurements using parameters specified by the 3GPP/3GPP2 RF test standards. In addition, flexible parameter settings support both RF parametric and a range of protocol testing.



LTE Parameters

#### **High Efficiency with Shorter Test Time**

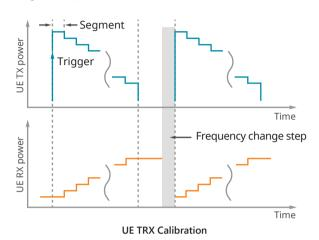
Test time is shortened for better efficiency by integrating multi-systems (several communications technologies) into one test by leveraging functions such as Circuit Switched fallback (CSFB), Inter-RAT handover, etc. These functions support testing without needing to switch between tester RF connectors or power-down and up again repeatedly.



Test Example

#### **RF Calibration**

Recent UE designs support multiple frequency bands, requiring a lot of time for RF calibration. With high-speed measurement supported by chipsets vendors, the MT8821C increases measurement efficiency by reducing time required for RF calibration.



#### **Built-in Combiner**

With its built-in combiner, the MT8821C eliminates the need to configure a complex test system using external parts, as well as troublesome calibration.

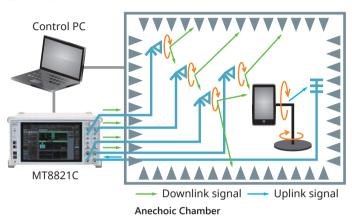
# MT8820C #1 (PCC, SCC1) MT8821C (PCC, SCC1/2) RX2\_p/s1/s2 Combiner (TX/RX1)\_p/s1/s2 LTE-Advanced CA UE MT8821C (PCC, SCC1/2) RX2\_p/s1/s2 LTE-Advanced CA UE

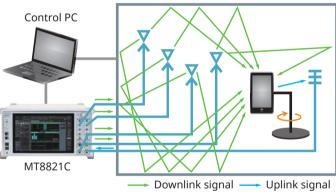
#### **Functional Testing**

#### Over The Air (OTA) Testing

The UE TRX performance is affected by factors such as the antenna form and characteristics. The OTA test measures the total UE TRX performance using actual radio waves reaching the antennas.

The MT8821C supports the various OTA vendor test system configurations in compliance with the 3GPP TS 34.114 and CTIA Total Radiated Power (TRP), and Total Radiated Sensitivity (TRS) test standards.



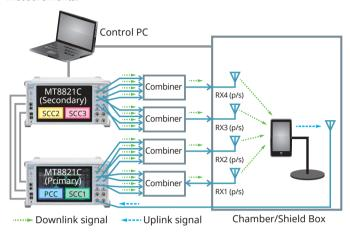


**Reverberation Chamber** 

Moreover, it also supports the increasing number of test conditions demanded by higher antenna counts in UE units supporting LTE-Advanced CA and MIMO standards. Last, the shorter test time resulting from stable call processing performance is a key advantage of the MT8821C in various OTA test systems.

Support Systems	TRP	TIS	Comment
LTE FDD	✓	<b>✓</b>	SISO, 2×2 MIMO, 4×4 MIMO, DL CA 2CC/3CC/4CC/5CC/6CC/7CC/8CC, UL CA 2CC
LTE TDD	✓	<b>✓</b>	SISO, 2×2 MIMO, 4×4 MIMO, DL CA 2CC/3CC/4CC/5CC/6CC/7CC/8CC, UL CA 2CC
Cat-M	✓	✓	
NB-IoT	✓	✓	Cat-NB1, 2
NTN NB-IoT	✓	✓	Cat-NB1, 2
W-CDMA	✓	✓	HSPA, HSPA Evolution, DC-HSDPA
GSM	✓	✓	
GPRS/EGPRS	✓	✓	
TD-SCDMA	✓	✓	HSPA

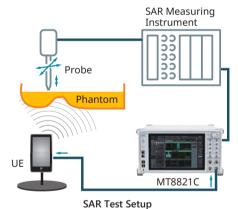
Although one MT8821C unit can output up to 8 independent signals, DL 4CA 4×4 MIMO measurements require output of 16 signals. Using two linked MT8821C units supports unrestricted frequency allocation and bandwidth settings for all four CCs, enabling DL 4CA 4×4 MIMO measurements.



#### **SAR (Specific Absorption Rate) Test**

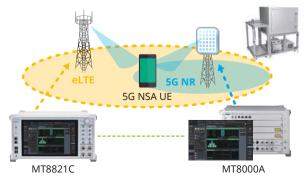
The SAR test evaluates the amount of energy in the electromagnetic waves radiated from a UE that is absorbed by a jig called a 'phantom' mimicking the human body. This test is designed to protect the health of UE users from the effects of electromagnetic waves.

The basic amount of absorbed energy is determined by the standard for each country and region. The MT8821C supports the SAR test for each type of communication system.



5G NSA (Non-Standalone) Testing

At the initial stage of 5G, NSA is considered as the main service form by many network operators who consider to realize 5G first network by adding 5G cell function to the existing LTE network. MT8821C can be the Anchor at 5G NSA call processing test by combining with Radio Communication Test Station MT8000A.

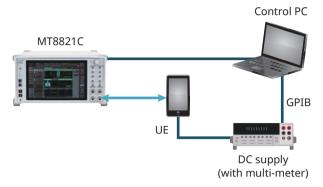


**NSA-NR Network Configuration Example** 

#### **Functional Testing** (continued)

#### **Power Consumption Testing**

Battery power consumption is a key point in differentiating chipsets and smartphones. As well as supporting the GSMA-defined power consumption tests, the MT8821C also supports power consumption tests at the maximum IP data throughput.



**Power Consumption Test** 

Category	Procedure	Support Systems	Packet Rate (bps)
		GSM	
	Standby Time Test	W-CDMA	
		LTE	
	MOMR: Talk Time Test	GSM	
	WOWK. Talk Time rest	W-CDMA	
	MTNR: Talk Time Test	GSM	
Power	WITHK. Talk Time Test	W-CDMA	
Consumption	Video Telephony Test	W-CDMA	
	Packet Switch Transfer Test (Download)	LTE	DL 5.16M, UL 5.54M @ 10 MHz
	Packet Switch Transfer Test (Upload)	LTE	DL 5.16M, UL 5.54M @ 10 MHz
	Packet Switch Transfer Test (Download/Upload)	LTE	DL 21.4M, UL 22.9M @ 10 MHz

#### Inter-RAT Measurement, DSDA RF Testing

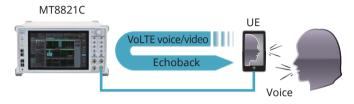
The all-in-one MT8821C can test two communications technologies simultaneously. As well as testing two UE units at the same time, it can also perform RF tests of a Dual SIM Dual Active (DSDA) dual-mode UE with two separate communications technologies for standby and communications. It also supports Inter-RAT tests reporting the TX powers of base stations using different communications technologies to the UE.



#### **VoLTE Voice/Video Echoback Testing**

As Volte offering high-quality and low-latency voice calls becomes the defacto communications technology for recent UE, there is increasing demand for power consumption measurements during Volte calls as well as for confirmation of Volte call operations. However, setting the Volte IMS server is difficult.

With its built-in IMS server, the MT8821C reduces test preparation time and supports efficient VoLTE voice/video echoback tests, because the LTE measurement software GUI operations are also reflected at the IMS server



#### **End-to-End Communication Testing**

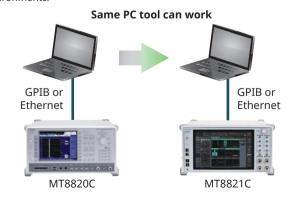
As well as evaluating UE RF performance, the MT8821C also supports functional tests, such as IP data throughput, audio/video tests, etc. Video calls between two UE units can be tested using one MT8821C with installed Parallel Phone measurement option. Furthermore, with its built-in application server function, smartphone and tablet IP data throughput tests require only the MT8821C and UE.



#### **Backwards Compatibility**

#### **Remote Command**

Since the MT8821C remote commands maintain good backwards compatibility with legacy MT8820 series, previously used remote tools are supported, helping reduce costs when configuring automated test environments.



#### MT8820C to MT8821C Upgrade

Anritsu offers an upgrade path from the MT8820C to the MT8821C making full use of the existing MT8820C hardware and software to maximize previous investment in the MT8820C and keep MT8821C costs down.

# **Radio Communication Analyzer MT8821C Configurations**

# **System Configurations/Options/Software**

	port	L	TE	lo	T T	NTN	W-CDMA	GSM	TD-SCDMA	HSPA	SEQ
<u> </u>	ems	FDD	TDD	Cat-M	NB-IoT	NB-IoT			TD-SCDIMA	НЗРА	SEQ
Mai	n Frame		MT8821C Radio Communication Analyzer  MT8821C-012 Parallel Phone Measurement Hardware								
Uni	t Options	MT8821C-025 2nd RF for Phone1 MT8821C-026 3rd RF for Phone1 MT8821C-027 4th RF for Phone1 MT8821C-028 2nd RF for Phone2 MT8821C-029 3rd RF for Phone2 MT8821C-030 4th RF for Phone2		M1882 IC-012 Parallel Phone Measurement Hardware							
ions	Software	MX882112C LTE FDD Measurement Software	MX882113C LTE TDD Measurement Software	MX882116C LTE Category M1 Measurement Software	MX882117C NB-IoT Measurement Software	MX882118C NTN NB-IoT Measurement Software	MX882100C W-CDMA Measurement Software	MX882101C GSM Measurement Software	MX882107C TD-SCDMA Measurement Software	MX882115C W-CDMA HSPA Evolution IP Data Transfer	MX882120C Sequence Measurement Software
Basic Configurations	Hardware	MT8821C-008 LTE Measuremen	t Hardware				MT8821C-001 W-CDMA Measurement Hardware	MT8821C-002 TDMA Measurement Hardware	MT8821C-001 W-CDMA Measurement Hardware MT8821C-007 TD-SCDMA Measurement Hardware	MT8821C-008 LTE Measurement Hardware	_
		MX882164C LTE VoLTE Echob	ack				-	_			
			MX882113C-010 LTE TDD Anchor for 5G NSA	MX882116C-006 LTE Category M1 IP Data Transfer	MX882117C-001 NB-IoT Category NB-2 Measurement Software		MX882100C-019 W-CDMA HSPA Measurement Software	MX882101C-011 EGPRS Measurement Software	MX882107C-011 TD-SCDMA HSDPA Measurement Software	MX882115C-001 DC-HSDPA IP Data Transfer	MX882120C-001 W-CDMA Measurement Software
		MX882112C-021 LTE-Advanced FDD DL CA Measurement Software	MX882113C-021 LTE-Advanced TDD DL CA Measurement Software		MX882117C-002 NB-IoT Multi Carrier		MX882100C-032 DC-HSDPA Measurement Software		MX882107C-012 HSDPA Evolution Measurement Software		MX882120C-002 GSM Measurement Software
		MX882112C-022 LTE-Advanced FDD UL CA Measurement Software	MX882113C-022 LTE-Advanced TDD UL CA Measurement Software		MX882117C-006 NB-IoT IP Data Transfer		MX882100C-033 DC-HSUPA Measurement Software		MX882107C-021 TD-SCDMA HSUPA Measurement Software		MX882120C-00- LTE Measurement Software
		MX882112C-031 LTE-Advanced FDD DL CA 3CCs Measurement Software	MX882113C-031 LTE-Advanced TDD DL CA 3CCs Measurement Software				MX882100C-034 4C-HSDPA Measurement Software				MX882120C-00 TD-SCDMA Measurement Software
		MX882112C-041 LTE-Advanced FDD DL CA 4CCs Measurement Software	MX882113C-041 LTE-Advanced TDD DL CA 4CCs Measurement Software								
		MX882112C-051 LTE-Advanced FDD DL CA 5CCs Measurement Software	MX882113C-051 LTE-Advanced TDD DL CA 5CCs Measurement Software								
Opt	ions	MX882112C-061 LTE-Advanced FDD DL CA 6CCs Measurement Software	MX882113C-061 LTE-Advanced TDD DL CA 6CCs Measurement Software			_					
		MX882112C-071 LTE-Advanced FDD DL CA 7CCs Measurement Software	MX882113C-071 LTE-Advanced TDD DL CA 7CCs Measurement Software	_				_		_	
		MX882112C-081 LTE-Advanced FDD DL CA 8CCs Measurement Software	MX882113C-081 LTE-Advanced TDD DL CA 8CCs Measurement Software		_		_		_		_
		MX882112C-011 LTE FDD 2×2 MIMO DL MX882112C-012	MX882113C-011 LTE TDD 2×2 MIMO DL MX882113C-012								
		LTE FDD 4×4 MIMO DL MX882112C-006 LTE FDD IP Data	LTE TDD 4×4 MIMO DL MX882113C-006 LTE TDD IP Data								
		Transfer  MX882112C-026  LTE-Advanced  FDD DL CA  IP Data Transfer	Transfer  MX882113C-026 LTE-Advanced TDD DL CA IP Data Transfer								
		MX882112C-036 LTE-Advanced FDD DL CA 3CCs IP Data Transfer	MX882113C-036 LTE-Advanced TDD DL CA 3CCs IP Data Transfer								
		MX882112C-046 LTE-Advanced FDD DL CA 4CCs IP Data Transfer	MX882113C-046 LTE-Advanced TDD DL CA 4CCs IP Data Transfer								

#### **Front Panel**



- 1 Local Key
  - Switches from remote control operation mode to local control mode.
- **2 Power Switch**Turns on the power and illuminates green when MT8821C is operating (power on state).
- 3 Handset 1/2 Connector
  For connection to a handset used for voice call testing of Phone 1/2.
- 4 USB Connector
  Four USB 2.0 interface ports for connection to USB memory, mouse and keyboard.
- Ground Terminal
   Functional ground terminal (electrostatic discharge).
- Display Displays MT8821C's operation screen, in which you can set measurement parameters and view measurement results, by touch operation.

**7** Rotary Control

Rotate: Moves the cursor and selects parameters.


Press: Allows the selected parameter to be edited and saves the new parameter setting.

- 8 Phone 1/2\* Aux Output Connector RF output connectors for RF measurement of Phone 1/2.
- 9 External SG Input Connector Input connector for RF measurement signals for Phone 1 from an external signal generator.

The input signal is output from the Main connectors 1 and 2 by combining with output signals of Phone 1.

- External SA Output Connector Output connector for monitoring RF measurement signals for Phone 1 at the external measuring device.
- 11 Phone 1/2 Main Connector
  Input/output connectors for RF measurement signals for Phone 1/2.

#### **Rear Panel**



12 AC Inlet

AC power inlet for the power cable. With automatic voltage switching: 100 V(ac) to 120 V(ac)/ 200 V(ac) to 240 V(ac).

- (3) USB Connector
  Two USB 3.0 interface ports for connection to USB memory, mouse, and keyboard.
- Remote 1/2\*
  For remote control of Phone 1/2 of MT8821C, via 10/100/1000BASE-T.
- (5) Application Server Port 1/2\* Interface for IP data transfer test.
- 16 SSD Slot Slot for a 2.5-inch SSD.
- **17** Aux Connector

  ARB input/output interface for Phone 1/2.
- **18 VGA Connector**Output interface for an external monitor.
- 19 Reference Signal Output Connector Output connector for outputting reference signals from MT8821C.
- Reference Signal Input Connector Input connector for inputting external reference signals.
- 21 Audio Input/Output Connector 1/2\* Input/output connectors for AF measurement of Phone 1/2 (valid when the Voice Codec and Audio Board options are installed).

22 GPIB Connector 1/2\*

For remote control of Phone 1/2 of MT8821C, via GPIB.

- 23 Frame Trigger Output Connector 1/2\*
  Output connectors for outputting frame-timing signals to an external device for Phone 1/2.
- Event Trigger Output Connector 1/2\*
  Output connectors for outputting event-timing signals to an external device for Phone 1/2.
- Event Trigger Input Connector 1/2\*
  Input connectors for inputting trigger signals from an external device to perform TX measurement of Phone 1/2, in synchronization with the external device.
- 25 1000BASE-T Port 1/2\*
  Interface for communication test of Phone 1/2.
  (for LTE)
- 10BASE-T Port 1/2\*
  Interface for communication test of Phone 1/2.
  (for W-CDMA, GSM)
- **MEAS Port 1/2**Not available.
- 29 Call Processing I/O Port 1/2\*
  Interface for call processing test of Phone 1/2.
- 80 RS-232C Port 1/2\*
  Interface for communication test of Phone 1/2.
- \*: Enabled when Parallel Phone Measurement option installed in MT8821C.

# **Radio Communication Analyzer MT8821C Specifications**

Receiver*	Frequency range: 30 MHz to 3.8 GHz 30 MHz to 6.0 GHz (with MT8821C-019)  Maximum input level: +35 dBm (Main 1, 2) +10 dBm (SG Input)
Transmitter*	Frequency Output frequency range: 30 MHz to 3.8 GHz 30 MHz to 6.0 GHz (with MT8821C-019)  Setting resolution: 1 Hz Accuracy: Depends on reference oscillator accuracy Output level Level range Main 1, 2: −140 to −10 dBm (Internal signal generator TX 1 output) −140 to −16 dBm (Internal signal generator TX 2, 3, or 4 output) (with MT8821C-025, 026, 027 or with MT8821C-012, 028, 029, 030)  Aux 1, 2, 3, 4: −125 to +5 dBm (Aux 2, 3, 4: With MT8821C-025, 026, 027 or with MT8821C-012, 028, 029, 030)  Resolution: 0.1 dB Level accuracy 10°C to 40°C, After Cal Main 1, 2 Level: ≥−120 dBm, SG Input: Off When outputting from either of Main 1 or 2. Except effect of noise floor from the other internal signal generators. ±1.5 dB (Frequency < 350 MHz, Internal signal generator TX 1 output) ±1.0 dB, ±0.7 dB (typ.) (350 MHz ≤ Frequency ≤ 3.8 GHz) ±1.3 dB, ±1.0 dB (typ.) (350 MHz) ±1.0 dB, ±0.7 dB (typ.) (350 MHz) ±1.0 dB, ±0.7 dB (typ.) (350 MHz) ±1.0 dB, ±0.7 dB (typ.) (350 MHz ≤ Frequency ≤ 3.8 GHz) ±1.3 dB, ±1.0 dB (typ.) (350 MHz ≤ Frequency ≤ 3.8 GHz) ±1.3 dB, ±0.7 dB (typ.) (350 MHz ≤ Frequency ≤ 3.8 GHz) ±1.3 dB, ±0.7 dB (typ.) (350 MHz ≤ Frequency ≤ 3.8 GHz) ±1.3 dB, ±1.0 dB (typ.) (350 MHz ≤ Frequency ≤ 3.8 GHz) ±1.3 dB, ±0.7 dB (typ.) (350 MHz ≤ Frequency ≤ 3.8 GHz) ±1.3 dB, ±1.0 dB (typ.) (350 MHz ≤ Frequency ≤ 3.8 GHz) ±1.3 dB, ±1.0 dB (typ.) (350 MHz ≤ Frequency ≤ 3.8 GHz) ±1.3 dB, ±1.0 dB (typ.) (350 MHz ≤ Frequency ≤ 3.8 GHz) ±1.3 dB, ±1.0 dB (typ.) (350 MHz ≤ Frequency ≤ 3.8 GHz) ±1.3 dB, ±1.0 dB (typ.) (350 MHz ≤ Frequency ≤ 3.8 GHz) ±1.3 dB, ±1.0 dB (typ.) (350 MHz ≤ Frequency ≤ 3.8 GHz) ±1.3 dB, ±1.0 dB (typ.) (350 MHz ≤ Frequency ≤ 3.8 GHz) ±1.3 dB, ±1.0 dB (typ.) (350 MHz ≤ Frequency ≤ 3.8 GHz) ±1.3 dB, ±1.0 dB (typ.) (350 MHz ≤ Frequency ≤ 3.8 GHz) ±1.3 dB, ±1.0 dB (typ.) (350 MHz ≤ Frequency ≤ 3.8 GHz)
Reference Oscillator	Reference oscillator Frequency: 10 MHz Start-up characteristics: ≤5 × 10 <sup>-8</sup> (10 min. after power-on referenced to frequency 24-hour after power-on) Aging rate: ≤2 × 10 <sup>-8</sup> /day, ≤1 × 10 <sup>-7</sup> /year (referenced to frequency 24-hour after power-on) Temperature characteristics: ≤5 × 10 <sup>-8</sup> Frequency accuracy before shipment: ±2.2 × 10 <sup>-8</sup> (20°C to 30°C, 1 hour after power-on) Output connector: BNC-J, Level: TTL External reference input Frequency: 10 MHz or 13 MHz Operating range: ±1 ppm
Display	12.1-inch WXGA, 1280 × 800 pixels, color TFT LCD Touch panel: Projected capacitive type, multi-touch gestures

 $<sup>\</sup>star$ : Please ask our sales person about the MT8821C 3GPP support status.

# **Radio Communication Analyzer MT8821C Specifications**

```
RF input/output
                              Main 1, 2
                                Connector: N-J, 50\Omega (nom.)
                                VSWR: ≤1.35 (30 MHz ≤ Frequency < 350 MHz)
                                       ≤1.30 (350 MHz ≤ Frequency < 450 MHz)
                                       \leq1.20 (450 MHz \leq Frequency \leq 1.6 GHz)
                                       \leq1.30 (1.6 GHz < Frequency \leq 3.8 GHz) (Main 1)
                                       \leq1.30 (1.6 GHz < Frequency \leq 2.7 GHz) (Main 2)
                                       ≤1.35 (2.7 GHz < Frequency < 2.9 GHz) (Main 2)
                                       \leq1.30 (2.9 GHz \leq Frequency \leq 3.8 GHz) (Main 2)
                                        \leq1.40 (3.8 GHz < Frequency \leq 6.0 GHz)
                              Aux 1, 2, 3, 4
                                Connector: SMA-J, 50Ω (nom.)
                                  SG output level: ≤-10 dBm
Front-panel Connectors
                                    \leq1.40 (30 MHz \leq Frequency < 300 MHz)
                                    \leq1.30 (300 MHz \leq Frequency \leq 3.8 GHz)
                                    \leq1.60 (3.8 GHz < Frequency \leq 6.0 GHz)
                              SG Input
                                Connector: SMA-J, 50\Omega (nom.)
                                VSWR: \leq1.40 (300 MHz \leq Frequency \leq 3.8 GHz)
                                       \leq1.60 (3.8 GHz < Frequency \leq 6.0 GHz)
                              Monitor
                                Connector: SMA-J, 50Ω (nom.)
                                VSWR: \leq1.30 (300 MHz \leq Frequency \leq 3.8 GHz)
                                       \leq1.60 (3.8 GHz < Frequency \leq 6.0 GHz)
                            Other
                              Handset 1, 2: For dedicated handset
                                Connector: RJ-12
                              USB
                                Connector: USB 2.0, 4 ports
```

		Reference signal		
		10 MHz Buf Out: For internal reference oscillator output		
		Connector: BNC-J		
		Frequency: 10 MHz Level: TTL		
		10 MHz/13 MHz Ref In: For external reference signal input		
		Connector: BNC-J, 50Ω (nom.)		
		Level: ≥0 dBm		
		Control		
		GPIB 1, 2: For remote control		
		Interface function: SH1, AH1, T6, L4, SR1, RL1, PP0, DC1, DT1, C0, E2		
		Connector: GPIB (IEEE 488)		
		Remote 1, 2 (Ethernet): For remote control		
		Connector: RJ-45 (10/100/1000BASE-T)		
		Data input/output		
		Application Server 1, 2: For data transfer tests  Connector: RJ-45 (1000BASE-T)		
		RS-232C 1, 2: For data transfer tests		
		Connector: D-sub 9-pin (RS-232)		
		Call Proc I/O 1, 2: For call processing timing signal input/output		
		Connector: Mini D-sub 15-pin		
		Signal level: TTL, LVCMOS		
		10BASE-T 1, 2: For data transfer tests		
		Connector: RJ-45 (10BASE-T)		
Rear-panel (	Connectors	1000BASE-T 1, 2: For data transfer tests		
		Connector: RJ-45 (1000BASE-T)		
		Aux: For ARB input/output		
		Connector: Mini D-sub 15-pin		
		Signal level: LVCMOS		
		Trigger		
		Frame Trig Output 1, 2: For frame trigger output		
		Event Trig Input 1, 2: For event trigger input  Event Trig Output 1, 2: For event trigger output		
		Connector: BNC-J		
		Signal level: TTL		
		Audio		
		AF Output 1, 2: For AF output		
		Connector: BNC-J		
		AF Input 1, 2: For AF input		
		Connector: BNC-J		
		Maximum input level: 30 V (RMS)		
		Other 1/2		
		USB: For general-purpose I/F		
		Connector: USB 3.0, 2 ports  VGA: For external display		
		Connector: Mini D-sub 15-pin		
		Signal level: Analog RGB		
		MEAS 1, 2: Not used		
		Connector: RJ-45		
Storage Dev	vice .	2.5-inch SSD		
		100 V (ac) to 120 V (ac)/200 V (ac) to 240 V (ac) (250 V max.), 50 Hz/60 Hz		
Power Supply		≤1200 VA (with all options)		
Dimensions and Mass		426 (W) × 221.5 (H) × 578 (D) mm (excluding projections)		
		≤40 kg (with all options)		
Environmental		Temperature and Humidity		
Conditions	tai	Operating: +5°C to +40°C, ≤90% RH (no condensation)		
Conditions		Storage: –20°C to +60°C, ≤85% RH (no condensation)		
	EMC	2014/30/EU, EN61326-1, EN61000-3-2		
CE	LVD	2014/35/EU, EN61010-1		
	RoHS	2011/65/EU, (EU) 2015/863, EN IEC 63000: 2018		
	EMC	S.I. 2016 No.1091, EN 61326-1, EN61000-3-2		
UKCA	LVD	S.I. 2016 No.1101, EN 61010-1		
	RoHS	S.I. 2012 No.3032, EN IEC 63000: 2018		
	1			

Typical (typ.): Performance not warranted. Most products meet typical performance. Nominal (nom.): Values not warranted. Included to facilitate application of product.

# **Radio Communication Analyzer MT8821C Ordering Information**

Please specify the model/order number, name and quantity when ordering.

The names listed in the chart below are Order Names. The actual name of the item may differ from the Order Name.

	e chart below are Order Names. The actual name of the item may	Remarks
Model/Order No.	Name Name	Remarks
MT8821C	Main Frame Radio Communication Analyzer	
	Standard Accessories Power Cord: 1 pc	
P0031A	USB Memory: 1 pc	
W3753AE	MT8821C Operation Manual: 1 pc	USB memory
WSTSSAL		OSB Memory
MT8821C-001	Options W-CDMA Measurement Hardware	
MT8821C-002	TDMA Measurement Hardware	
MT8821C-007	TD-SCDMA Measurement Hardware	Requires MT8821C-001
MT8821C-008	LTE Measurement Hardware	requires without to do t
MT8821C-012	Parallel Phone Measurement Hardware*1	
MT8821C-019	Extended RF 3.8 GHz to 6 GHz	
MT8821C-025	2nd RF for Phone1	
MT8821C-026	3rd RF for Phone1	Requires MT8821C-025
MT8821C-027	4th RF for Phone1	Requires MT8821C-026
MT8821C-028	2nd RF for Phone2	Requires MT8821C-012
MT8821C-029	3rd RF for Phone2	Requires MT8821C-028
MT8821C-030	4th RF for Phone2	Requires MT8821C-029
	Retrofit Options*2	
MT8821C-□01	W-CDMA Measurement Hardware Retrofit	
MT8821C-□02	TDMA Measurement Hardware Retrofit	
MT8821C-□07	TD-SCDMA Measurement Hardware Retrofit	Requires MT8821C-001
MT8821C-□08	LTE Measurement Hardware Retrofit	
MT8821C-□12	Parallel Phone Measurement Hardware Retrofit*1	
	Software Options	
MX882100C	W-CDMA Measurement Software	Requires MT8821C-001
MX882100C-002	W-CDMA External Packet Data	Requires MX882100C
MX882100C-003	W-CDMA Video Phone Test*3	Requires MX882100C
MX882100C-005	W-CDMA A-GPS	Requires MX882100C
MX882100C-019	W-CDMA HSPA Measurement Software*3	Requires MX882100C
MX882100C-032	DC-HSDPA Measurement Software	Requires MT8821C-001 (2 sets), MT8821C-012, MX882100C and MX882100C-019
MX882100C-033	DC-HSUPA Measurement Software	Requires MX882100C-032
MX882100C-034	4C-HSDPA Measurement Software	Requires MX882100C-032
MX882170C	W-CDMA Ciphering Software*3	Requires MX882100C
MX882101C	GSM Measurement Software	Requires MT8821C-002
MX882101C-002	GSM External Packet Data	Requires MX882101C
MX882101C-005	GSM A-GPS	Requires MX882101C
MX882101C-011	EGPRS Measurement Software TD-SCDMA Measurement Software	Requires MX882101C
MX882107C MX882107C-002	TD-SCDMA Measurement Software	Requires MT8821C-007 Requires MX882107C
MX882107C-002	TD-SCDMA Video Phone Test	Requires MX882107C
MX882107C-003	TD-SCDMA Video Filone Test  TD-SCDMA HSDPA Measurement Software	Requires MX882107C
MX882107C-012	TD-SCDMA HSDPA Evolution Measurement Software	Requires MX882107C-011
MX882107C-021	TD-SCDMA HSUPA Measurement Software	Requires MX882107C-011
MX882112C	LTE FDD Measurement Software	Requires MT8821C-008
MX882112C-006	LTE FDD IP Data Transfer	Requires MX882112C
MX882112C-010	LTE FDD Anchor For 5G NSA	Requires MT8000A and MX882112C
MX882112C-011	LTE FDD 2×2 MIMO DL	Requires MT8821C-012 and MX882112C
MX882112C-012	LTE FDD 4×4 MIMO DL	Requires MT8821C-026, MT8821C-029 and MX882112C-011
MX882112C-016	LTE FDD CS Fallback to W-CDMA/GSM	Requires MX882112C and MX882100C or MX882101C
MX882112C-021	LTE-Advanced FDD DL CA Measurement Software	Requires MT8821C-025 and MX882112C
		Requires MT8821C-028 when MX882112C-011 installed
MX882112C-022	LTE-Advanced FDD UL CA Measurement Software	Requires MX882112C-021
MX882112C-026	LTE-Advanced FDD DL CA IP Data Transfer	Requires MX882112C-006 and MX882112C-021
MX882112C-031	LTE-Advanced FDD DL CA 3CCs Measurement Software	Requires MT8821C-008 (2 sets), MT8821C-026 and MX882112C-021
NAV0024426 226	LTE Advanced EDD DI CA 2000 IDD : To 1	Requires MT8821C-029 when MX882112C-011 installed
MX882112C-036	LTE-Advanced FDD DL CA 3CCs IP Data Transfer	Requires MX882112C-026 and MX882112C-031
MX882112C-041	LTE-Advanced FDD DL CA 4CCs Measurement Software	Requires MT8821C-027 and MX882112C-031
MV992112C 046	LTE Advanced EDD DL CA 4CCc ID Data Transfer	Requires MT8821C-030 when MX882112C-011 installed
MX882112C-046 MX882112C-051	LTE-Advanced FDD DL CA 4CCs IP Data Transfer LTE-Advanced FDD DL CA 5CCs Measurement Software	Requires MX882112C-036 and MX882112C-041
MX882112C-051	LTE-Advanced FDD DL CA SCCs Measurement Software  LTE-Advanced FDD DL CA 6CCs Measurement Software	Requires MT8821C-012 and MX882112C-041 Requires MX882112C-051
MX882112C-061	LTE-Advanced FDD DL CA 7CCs Measurement Software	Requires MX882112C-061
MX882112C-071	LTE-Advanced FDD DL CA 7CCs Measurement Software	Requires MX882112C-071
1717.002 1 12C-00 I	ETE / GVARICEA TOD DE CA OCCS MEASUREMENT SOITWARE	Trequires Th/OOLITEC OF I

# **Radio Communication Analyzer MT8821C Ordering Information**

Model/Order No.	Name	Remarks
MX882113C	LTE TDD Measurement Software	Requires MT8821C-008
MX882113C-006	LTE TDD IP Data Transfer	Requires MX882113C
MX882113C-010	LTE TDD Anchor For 5G NSA	Requires MT8000A and MX882113C
MX882113C-011	LTE TDD 2×2 MIMO DL	Requires MT8821C-012 and MX882113C
MX882113C-012	LTE TDD 4×4 MIMO DL	Requires MT8821C-026, MT8821C-029 and MX882113C-011
MX882113C-016	LTE TDD CS Fallback to W-CDMA/GSM	Requires MX882113C and MX882100C or MX882101C
MX882113C-018	LTE TDD CS Fallback to TD-SCDMA/GSM	Requires MX882113C and MX882101C or MX882107C
MX882113C-021	LTE-Advanced TDD DL CA Measurement Software	Requires MT8821C-025 and MX882113C
		Requires MT8821C-028 when MX882113C-011 installed
MX882113C-022	LTE-Advanced TDD UL CA Measurement Software	Requires MX882113C-021
MX882113C-026	LTE-Advanced TDD DL CA IP Data Transfer	Requires MX882113C-006 and MX882113C-021
MX882113C-031	LTE-Advanced TDD DL CA 3CCs Measurement Software	Requires MT8821C-008 (2 sets), MT8821C-026 and MX882113C-021
		Requires MT8821C-029 when MX882113C-011 installed
MX882113C-036	LTE-Advanced TDD DL CA 3CCs IP Data Transfer	Requires MX882113C-026 and MX882113C-031
MX882113C-041	LTE-Advanced TDD DL CA 4CCs Measurement Software	Requires MT8821C-027 and MX882113C-031
		Requires MT8821C-030 when MX882113C-011 installed
MX882113C-046	LTE-Advanced TDD DL CA 4CCs IP Data Transfer	Requires MX882113C-036 and MX882113C-041
MX882113C-051	LTE-Advanced TDD DL CA 5CCs Measurement Software	Requires MT8821C-012 and MX882113C-041
MX882113C-061	LTE-Advanced TDD DL CA 6CCs Measurement Software	Requires MX882113C-051
MX882113C-071	LTE-Advanced TDD DL CA 7CCs Measurement Software	Requires MX882113C-061
MX882113C-081	LTE-Advanced TDD DL CA 8CCs Measurement Software	Requires MX882113C-071
MX882115C	W-CDMA HSPA Evolution IP Data Transfer	Requires MT8821C-008
MX882115C-001	DC-HSDPA IP Data Transfer	Requires MX882115C
MX882116C	LTE Category M1 Measurement Software	Requires MT8821C-008
MX882116C-006	LTE Category M1 IP Data Transfer	Requires MX882116C
MX882117C	NB-IoT Measurement Software	Requires MT8821C-008
MX882117C-001	NB-IoT Category NB-2 Measurement Software	Requires MX882117C
MX882117C-002	NB-IoT Multi Carrier	Requires MX882117C
MX882117C-006	NB-IoT IP Data Transfer	Requires MX882117C
MX882118C	NTN NB-IoT Measurement Software	Requires MT8821C-008
MX882120C	Sequence Measurement Software	
MX882120C-001	W-CDMA Measurement Software	Requires MX882120C
MX882120C-002	GSM Measurement Software	Requires MX882120C
MX882120C-004	LTE Measurement Software	Requires MX882120C
MX882120C-005	TD-SCDMA Measurement Software	Requires MX882120C
MX882132C	CDMA2000 Measurement Software Lite	
MX882136C	1xEV-DO Measurement Software Lite	
MX882142C	LTE FDD Measurement Software Lite	
MX882143C	LTE TDD Measurement Software Lite	
MX882164C	LTE VoLTE Echoback	Requires MX882112C for LTE FDD, requires MX882113C for LTE TDD
	Upgrade Kits* <sup>2</sup>	
MT8821C-UG□01	SPM Upgrade Kit from MT8820C	
MT8821C-UG□02	PPM Upgrade Kit from MT8820C	
MT8821C-UG□03	SPM Upgrade Kit from MT8820C with MX88207xC	
MT8821C-UG□04	PPM Upgrade Kit from MT8820C with MX88207xC	
MT8821C-UG011	Software Upgrade Kit	Required for additional purchase of software options, etc.
MT8821C-UG□10	CPU/Windows10 Upgrade Retrofit	
	Warranty Service	
MT8821C-ES210	2 years Extended Warranty Service	
MT8821C-ES310	3 years Extended Warranty Service	
MT8821C-ES510	5 years Extended Warranty Service	

# **Radio Communication Analyzer MT8821C Ordering Information**

Model/Order No.	Name	Remarks
	Application Parts	
P0135C6	Anritsu Test UICC GA*4, *5	Nano UICC size
P0135D6	Anritsu Test UICC GA*4, *5	Nano UICC size
P0250C6	Anritsu Test UICC GT*4, *5	Nano UICC size
P0250D6	Anritsu Test UICC GT*4, *5	Nano UICC size
P0260C6	Anritsu Test UICC GM*4, *5	Nano UICC size
P0260D6	Anritsu Test UICC GM*4, *5	Nano UICC size
P0551A	Anritsu Test UICC TM*4, *5	
P0551B	Anritsu Test UICC TM*4, *5	
P0435A6	Anritsu Test UICC GA for eDRX*4	Nano UICC size (for eDRX test)
P0435A7	Anritsu Test UICC GA for eDRX*4	Micro UICC size (for eDRX test)
A0058A	Handset	
P0031A	USB Memory	
Z0541A	USB Mouse	
Z0975A	Keyboard	USB connection
Z1898A	Connector Cap	
J0004	Coaxial Adaptor	
J1195A	PP2S Output Cable	
J1249	CDMA2000 Cable	D-sub (15-pin, P-type) · D-sub (15-pin, P-type), used in combination with J1267
		(sold separately)
J1267	CDMA2000 Cross Cable	D-sub (9-pin, P-type) · D-sub (9-pin, P-type), reverse cable used in combination with
		J1249 (sold separately)
J1606A	Cable	D-sub (15-pin, P-type) · D-sub (15-pin, P-type) · D-sub (15-pin, P-type)
J0576B	Coaxial Cord, 1 m	N-P·5D-2W·N-P
J0576D	Coaxial Cord, 2 m	N-P·5D-2W·N-P
J0127A	Coaxial Cord, 1 m	BNC-P · RG58A/U · BNC-P
J0127C	Coaxial Cord, 0.5 m	BNC-P · RG58A/U · BNC-P
J0007	GPIB Cable, 1 m	
J0008	GPIB Cable, 2 m	
J1261A	Ethernet Cable (Shield Type)	1 m, straight
J1261B	Ethernet Cable (Shield Type)	3 m, straight
MN8110B	I/O Adapter	For call processing I/O
B0703A	Rack Mount Kit (MT8821C)	
B0701A	Carrying Case	Hard type (with protective cover and casters)
B0702A	Carrying Case	Hard type (with protective cover, without casters)
Z1858A	Divider	2-way divider
Z1859A	Divider	3-way divider
J0322A	Coaxial Cord, 0.5 m	SMA-P · SMA-P, DC to 18 GHz, $50\Omega$
J0322B	Coaxial Cord, 1.0 m	SMA-P $\cdot$ SMA-P, DC to 18 GHz, $50\Omega$
J0322C	Coaxial Cord, 1.5 m	SMA-P · SMA-P, DC to 18 GHz, $50\Omega$
J0322D	Coaxial Cord, 2.0 m	SMA-P $\cdot$ SMA-P, DC to 18 GHz, $50\Omega$
J1398A	N-SMA ADAPTOR	
J1802A	Sync Cable	

<sup>\*1:</sup> The following measurement hardware support the Parallelphone measurement option: MT8821C-001, MT8821C-002, MT8821C-007 and MT8821C-008. All the measurement hardware can be installed simultaneously.

- : Select from the following according to the option type.
  - 1: Retrofit option (Must be returned to factory in Japan)
  - 2: Retrofit option (Must be returned to service center outside of Japan)
- \*3: For UE connectivity, contact your Anritsu sales representative.
- \*4: A commercial SIM adapter CANNOT be used. If used, it may jam and break in the UE.
- \*5: Refer to the P0135x/P0250x/P0260x/P0551x leaflet for details.

Parallelphone™ is a trademark of Anritsu Corporation.

<sup>\*2:</sup> MT8821C- □ ##



#### +1 (888) 880-6804 sales@testforce.com

# Advancing beyond

Specifications are subject to change without notice.

#### United States

#### **Anritsu Americas Sales Company**

490 Jarvis Drive, Morgan Hill, CA 95037-2809, U.S.A. Phone: +1-800-Anritsu (1-800-267-4878)

#### Canada

#### Anritsu Electronics Ltd. **Americas Sales and Support**

490 Jarvis Drive, Morgan Hill, CA 95037-2809, U.S.A. Phone: +1-800-Anritsu (1-800-267-4878)

#### Brazil

#### Anritsu Eletronica Ltda.

Praça Amadeu Amaral, 27 - 1 Andar 01327-010 - Bela Vista - Sao Paulo - SP, Brazil Phone: +55-11-3283-2511 Fax: +55-11-3288-6940

#### Anritsu Company, S.A. de C.V.

Blvd Miguel de Cervantes Saavedra #169 Piso 1, Col. Granada Mexico, Ciudad de Mexico, 11520, MEXICO

#### Phone: +52-55-4169-7104

#### United Kingdom Anritsu EMEA Ltd.

200 Capability Green, Luton, Bedfordshire, LU1 3LU, U.K. Phone: +44-1582-433200 Fax: +44-1582-731303

#### • France

#### Anritsu S.A.

12 avenue du Québec, Immeuble Goyave, 91140 VILLEBON SUR YVETTE, France Phone: +33-1-60-92-15-50

#### Germany

#### Anritsu GmbH

Nemetschek Haus, Konrad-Zuse-Platz 1, 81829 München, Germany Phone: +49-89-442308-0 Fax: +49-89-442308-55

#### Italy

#### Anritsu S.r.l.

Spaces Eur Arte, Viale dell'Arte 25, 00144 Roma, Italy Phone: +39-6-509-9711

#### Sweden

#### Anritsu AB

Kistagången 20 B, 2 tr, 164 40 Kista, Sweden Phone: +46-8-534-707-00

#### Finland

#### Anritsu AB

Technopolis Aviapolis, Teknobulevardi 3-5 (D208.5.), FI-01530 Vantaa, Finland Phone: +358-20-741-8100

#### Denmark

#### Anritsu A/S

c/o Regus Winghouse, Ørestads Boulevard 73, 4th floor, 2300 Copenhagen S, Denmark Phone: +45-7211-2200

#### • Spain

#### Anritsu EMEA GmbH

#### **Representation Office in Spain**

Calle Manzanares 4, Primera planta, 28005 Madrid, Spain Phone: +34-91-572-6761

#### Austria

#### **Anritsu EMEA GmbH**

Am Belvedere 10, A-1100 Vienna, Austria Phone: +43-(0)1-717-28-710

#### United Arab Emirates

#### Anritsu A/S

Office No. 164, Building 17, Dubai Internet City P. O. Box - 501901, Dubai, United Arab Emirates Phone: +971-4-3758479

#### • India

#### **Anritsu India Private Limited**

6th Floor, Indiqube ETA, No.38/4, Adjacent to EMC2, Doddanekundi, Outer Ring Road, Bengaluru - 560048, India Phone: +91-80-6728-1300 Fax: +91-80-6728-1301

#### Singapore

#### Anritsu Pte. Ltd.

1 Jalan Kilang Timor, #07-04/06 Pacific Tech Centre Singapore 159303 Phone: +65-6282-2400 Fax: +65-6282-2533

#### Vietnam

#### **Anritsu Company Limited**

16th Floor, Peakview Tower, 36 Hoang Cau Street, O Cho Dua Ward, Dong Da District, Hanoi, Vietnam Phone: +84-24-3201-2730

#### • P.R. China (Shanghai) Anritsu (China) Co., Ltd.

Room 2301-2303, Tower A, New Caohejing International Business Center No. 391 Gui Ping Road, Shanghai, 200233, P.R. China

Phone: +86-21-6237-0898 Fax: +86-21-6237-0899

#### • P.R. China (Hong Kong) Anritsu Company Ltd.

Unit 1006-7, 10/F., Greenfield Tower, Concordia Plaza, No. 1 Science Museum Road, Tsim Sha Tsui East, Kowloon, Hong Kong, P.R. China Phone: +852-2301-4980

#### Japan

#### Anritsu Corporation

Fax: +852-2301-3545

8-5, Tamura-cho, Atsugi-shi, Kanagawa, 243-0016 Japan Phone: +81-46-296-6509 Fax: +81-46-225-8352

#### Anritsu Corporation, Ltd.

8F, A TOWER, 20, Gwacheondaero 7-gil, Gwacheon-si, Gyeonggi-do, 13840, Republic of Korea Phone: +82-2-6259-7300 Fax: +82-2-6259-7301

#### Australia

#### Anritsu Pty. Ltd.

Unit 20, 21-35 Ricketts Road, Mount Waverley, Victoria 3149, Australia Phone: +61-3-9558-8177 Fax: +61-3-9558-8255

#### • Taiwan

#### **Anritsu Company Inc.**

7F, No. 316, Sec. 1, NeiHu Rd., Taipei 114, Taiwan Phone: +886-2-8751-1816 Fax: +886-2-8751-1817